LUCID SERIES THINK RF THINK LUCID

LUCID Series











LUCID Models & Options Selection Guide

	Portable Bench (1) (3) (4)	Pages	
LS3081P	3GHz Single Channel Portable Signal Generator	4-6	
LS6081P	6GHz Single Channel Signal Portable Generator	4-6	
LS1291P	12GHz Single Channel Signal Portable Generator	4-6	
		Pages	
LS3081B	3GHz Single Channel Benchtop Signal Generator	7-9	
LS3082B	3GHz Dual Channel Benchtop Signal Generator	7-9	
LS3084B	3GHz Four Channel Benchtop Signal Generator	7-9	
LS6081B	6GHz Single Channel Benchtop Signal Generator	7-9	
LS6082B	6GHz Dual Channel Benchtop Signal Generator	7-9	
LS6084B	6GHz Four Channel Benchtop Signal Generator	7-9	
LS1291B	12GHz Single Channel Benchtop Signal Generator	7-9	
LS1292B	12GHz Dual Channel Benchtop Signal Generator	7-9	
LS1294B	12GHz Four Channel Benchtop Signal Generator	7-9	
	Desktop Modules (4)	Pages	
LS3081D	3GHz Single Channel Signal Generator Desktop Module	10-12	
LS6081D	6GHz Single Channel Signal Generator Desktop Module	10-12	
LS1291D	12GHz Single Channel Signal Generator Desktop Module	10-12	
	Rack Mount Modules (2)	Pages	
LS3081R	3GHz Single Channel Signal Generator 19" 1U Rack Module	13-15	
LS3082R	3GHz Dual Channel Signal Generator 19" 1U Rack Module	13-15	
LS3084R	3GHz Four Channel Signal Generator 19" 1U Rack Module	13-15	
LS30816R	3GHz 16-Channel Signal Generator 19" 3U Rack Module	13-15	
LS6081R	6GHz Single Channel Signal Generator 19" 1U Rack Module	13-15	
LS6082R	6GHz Dual Channel Signal Generator 19" 1U Rack Module	13-15	
LS6084R	6GHz Four Channel Signal Generator 19" 1U Rack Module	13-15	
LS60816R	6GHz 16-Channel Signal Generator 19" 3U Rack Module	13-15	
LS1291R	12GHz Single Channel Signal Generator 19" 1U Rack Module	13-15	
LS1292R	12GHz Dual Channel Signal Generator 19" 1U Rack Module	13-15	
LS1294R	12GHz Four Channel Signal Generator 19" 1U Rack Module	13-15	
LS12916R	12GHz 16-Channel Signal Generator 19" 3U Rack Module	13-15	
	Options		
Mod	Modulation Package (AM, FM, PM)		
Pulse	Pulse Gen.		
PAT	Pattern Modulation Option		
ELP	Extended Low Power (-150dBc)	Extended Low Power (-150dBc)	
EPR	Extended Power Range (-130dBc to +27dB)		
FS	Fast Switching	Fast Switching	
LP	Low Power (-90dBc)		
Emulator Pack	Includes emulators for Keysight, R&S, Anapico & Holzworth		
Battery (5)	Battery for the Portable Platform		
W-Rack	Rack Mount Kit		

- Notes
 ⁽¹⁾ EPR & ELP Options are not avaiable on this platform.
 ⁽²⁾ Built-in Modulation Package & Low Power option.
 ⁽³⁾ FS & W-Rack Options are not avaiable on this platform.

- ⁽⁴⁾ Build-in Modulation Package.
 ⁽⁵⁾ Available only for the Portable Platform.

TABOR ELECTRONICS 2

Modulation Schemes

Signal bursts and chirps have become a common need in most aerospace or defense applications. With Tabor's All-New Lucid Series, any signal modulation is possible, no matter if "narrow" or "standard" signals are required. On top of its outstanding pulse modulation performance, the Lucid Series is also equipped with many CW interferers, and modulated signals such as AM, FM, PM, Pulse, Pattern and Sweep.

Extremely Fast Switching

Time is a crucial factor, whether in design, on the production floor or inside ATE systems. With a switching speed of less than 100 μ s, Tabor's Lucid Series ensures maximum measurements at minimum time, setting the industry's highest throughput standard.

Multiple Ways to Control the Unit and Write Your Code

Tabor's Lucid Series have a dedicated software to control the instrument functions, modes and features via a graphical user interface (GUI). It also includes a complete set of drivers, allowing you to write your application in various environments, including LabVIEW, Python, CVI, C++, VB and MATLAB. You may also link the supplied DLL to other Windows based APIs or use low-level SCPI commands to program the instrument, regardless of whether your application is written for Windows, Linux or Macintosh operating systems.

Signal Integrity and Purity

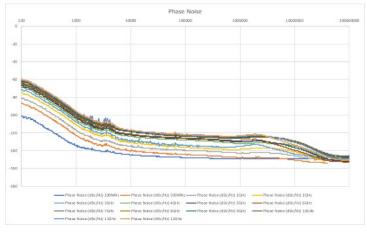
One of the most important requirements in today's testing and measurement applications is a high signal quality. With a typical SSB phase noise of -145 dBc at 100 MHz, and -136 dBc at 1 GHz, at 10 kHz carrier offset Tabor's Lucid Series platform delivers one of the best quality signals available on the market today. LUCID SERIES THINK RF THINK LUCID

Quick and Smooth Replacement for Current and Obsolete Products

The Lucid Series implements command emulators for both new and discontinued Signal Generators sold on the market. In so providing smooth transition either to upgrade current solutions or replace aging automatic test systems that face obsolescence and maintenance problems. This unique feature allows clients to easily "drop-in" the Lucid Series in slots vacated by obsolescence Keysight, R&S, Anritsu, NI/Phase Matrix QuickSyn, Holzworth or AnaPico models, solving TPS (Test Program Sets) replacement issues.

Multi-channel, Phase Coherent, Generator

Many test systems and experimental setups require multiple RF channels, either separate or synchronized. The Lucid series offers up to 16, separate or phase coherent, RF outputs in a single, 19" box, saving up to 16 times the space compared to available solutions on the market. Tabor's all-new Lucid series saves both valuable bench or rack space and investment capital without compromising performance.





LUCID SERIES THINK RF THINK LUCID

PORTABLE MODELS

Tabor's latest addition to its line of RF analog signal generators is by far the most advanced portable, handheld signal generator on the market. The all-new Lucid Series portable platform offers a modern design capable of operating either as a benchtop or a portable signal generator. The series feature 3, 6 and 12 GHz single channel versions, all sharing the very same industry leading highlighted features. Featuring superior signal integrity and purity, all the necessary modulated signals for analog communication systems, built in USB, optional LAN interfaces and removable micro-SD card, the Lucid Series is designed to meet today's most demanding applications, whether in the lab or out in the field.



3, 6 & 12GHz RF analog signal generator



Remotely programmable via MATLAB, Python, LabVIEW and other software programming environments.

Field ready, with 10" touch screen suited for day and night use and 2 hour battery operation

security

Removable uSD card for instrument

Exceptionally Low Phase Noise of -145dBc/Hz @100MHz and 10@kHz offset

AM, FM, PM, Sweep & Modulation







FREQUENCY

Range:	
LS3081P:	9 kHz to 3GHz
LS6081P:	9 kHz to 6GHz
LS1291P:	9 kHz to 12GHz
Resolution:	0.001 Hz
Phase offset:	0.01 deg
Switching speed:	500 μs

FREQUENCY REFERENCE

Temp. Stability:	±25 ppb max.
Aging:	\pm 3 ppm for 20 years
Warm up time:	30 min

AMPLITUDE

Max output power:		
Settable:	+20 dBm	
Calibrated:	+15 dBm ⁽¹⁾)
Min output power:	Base	LP Opt.
Settable:	-30 dBm	-100 dBm
Calibrated:	-20 dBm	-80 dBm
Resolution:	0.01 dB	
Power Mute:	-95 dBm	
Output Return Loss:	-10 dBm	
Accuracy (dB):	-50dBm to +15dBm	-90dBm to -50dBm ⁽²⁾
Up to 100MHz:	±0.3 (typ.)	±0.5 (typ.)
100MHz to 3GHz:	±0.4 (typ.)	±0.6 (typ.)
3GHz to 9GHz:	±0.7 (typ.)	±0.9 (typ.)
Above 9GHz:	±1 (typ.)	±1.5 (typ.)

PHASE NOISE (dBc/Hz)

Measured @ 10kHz offset		
1 GHz:	-138 (typ.)	
2 GHz:	-133 (typ.)	
3 GHz:	-130 (typ.)	
6 GHz:	-124 (typ.)	
12 GHz:	-118 (typ.)	

HARMONICS (dBc)		
Up to 100 MHz:	-30 dBc	
100 MHz to 12 GHz:	-50 dBc ⁽³⁾	
SUB-HARMONICS (dBc)		
6 to 12 GHz:	-55 dBm	
NON-HARMONICS (dBc)		
Up to 12 GHz:	-90dBc (typ.) ^(4,5) -60dBc max. ⁽⁶⁾	

MODULATION		
FREQUENCY MODULATION		
Maximum Deviation:	10 MHz	
Resolution:	0.1% or 1 Hz (the greater)	
Modulation Rate:	1 MHz	
Resolution:	1 Hz	
AMPLITUDE MODULA	ATION (6)	
AM Depth:		
Type:	Linear	
Maximum settable:	90%	
Resolution:	0.1% of depth	
Modulation rate:	DC to 100 kHz	
PHASE MODULATION		
Peak Deviation:	360 deg	
Modulation Rate:	DC to 100 kHz	
PULSE MODULATION (PLS OPTION)		
On/off ratio:	60 dB	
Rise/fall time)10%- 90%(:	15ns (typ.)	
Resolution:	6.4ns	
Minimum Width:	32ns	
Repetition frequency:	DC to 10 MHz	
PATTERN MODULATION (PAT OPTION)		
Number of steps:	1 to 2048	
Step Repetition:	1 to 65535	
On/off time:	32 ns to 20 days	

SWEEP	
Range:	Same as freq. range
Modes:	Frequency and amplitude
Dwell time:	10 µs to 1000 s
Resolution:	1 µs
Number of points:	2 to 65535
Step change:	Linear
Trigger:	Free run, External, Bus, Timer

INPUTS		
MODULATION INPUT		
Connector Type:	SMA	
Input Impedance:	50Ω	
Max. input voltage:	±1V	
Input damage level:	±3.5V	
PULSE / TRIGGER INPUT		
Connector type:	SMA	
Input Impedance:	50Ω	
Input voltage:	TTL, CMOS compatible	
Threshold:	1.5V	
Damage level:	-0.42V or 5.42V	
EXTERNAL REFEREN	CE INPUT	
Connector type:	SMA	
Input Impedance:	50Ω	
Waveform:	Sine or Square	
Frequency:	10/100MHz	
Power:	-3 dBm to +10 dBm	
Absolute Max. Level:	+15 dBm	
Locking Range:	±2 ppm	

OUTPUTS	
RF OUT	
Impedance:	50Ω
Connector type:	SMA
Number of channels:	1

(1) Above 25kHz; ⁽²⁾ With LP Option; ⁽³⁾ 750MHz to 900MHz -35dBc (typ.); ⁽⁶⁾ -60dBm max. @ 1GHz, 1.5GHz, 2.5GHz and 3GHz; ⁽⁵⁾ -75dBm max. @ -15dBm to +15dBm and f>6GHz ⁽⁶⁾ Boundary spurs which may apear @ -100MHz to +100MHz offset from CW. ⁽⁶⁾ Specified for >100MHz.



LUCID SERIES

Specifications

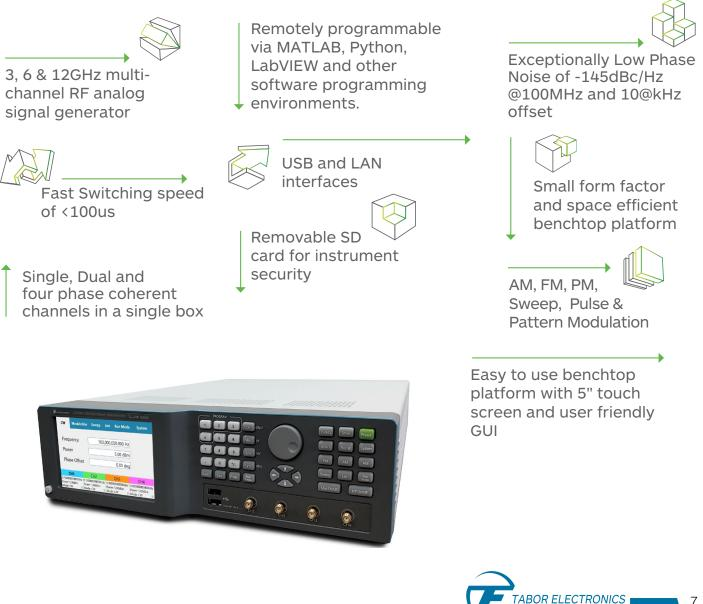
GENERAL		
Voltage:	+12.0 to +12.6 VDC	
Supply Voltage:	+15 V DC	
Power Consumption:	60W max. (45W typ)	
Display Type	10", TFT capacitive touch screen	
Battery:		
Туре:	4-cell, replaceable	
Standby:	Up to 2 hours	
Max. load:	Up to 1 hours	
Interface:		
Host:	2 x USB type A	
Device:	1 x USB type B 1 x micro USB for LAN adapter	
Storage:	Removable SD card	
Dimensions:	280 x 225 x 65 mm (W x H x D)	
Weight:		
Without Package:	3 kg	
Shipping Weight:	4.5 kg	
Temperature:		
Operating:	0°C to +40°C	
Storage:	-40°C to +70°C	
Warm up time:	15 minutes	
Humidity:	85% RH, non - condensing	
Safety:	CE Marked, IEC61010-1:2010	
EMC:	IEC 61326-1:2013	
Calibration	2 years	
Warranty:	1/3 year warranty plan	

ORDERING INFORMATION	
MODEL	DESCRIPTION
LS3081P	3GHz Portable RF Analog Signal Generator
LS6081P	6GHz Portable RF Analog Signal Generator
LS1291P	12GHz Portable RF Analog Signal Generator
OPTION	
BAT	4-cell, replaceable battery
PLS	Pulse Modulation
PAT	Pattern Modulation
LP	Low Power



BENCHTOP MODELS

The all-new Lucid Series benchtop platform offers up to 4 phase coherent channels in a standalone compact unit. The series feature 3, 6 and 12 GHz models in single, dual or four channel versions, all sharing the very same industry leading highlighted features. Featuring extremely fast switching speed, superior signal integrity and purity, removable memory card for maximum security, all the necessary modulated signals for analog communication systems, built in LAN and USB interfaces, the Lucid Series is designed to meet today's most demanding specifications, needed from the R&D benches to the production lines.



7

LUCID SERIES THINK RF THINK LUCID

FREQUENCY

Range:	
LS3081/2/4B:	9 kHz to 3GHz
LS6081/2/4B:	9 kHz to 6GHz
LS1291/2/4B:	9 kHz to 12GHz
Resolution:	0.001 Hz
Phase offset:	0.01 deg
Switching speed:	
Standard:	500 μs
FS Option:	100 µs

FREQUENCY REFERENCE

Temp. Stability:	±25 ppb max.
Aging:	\pm 3 ppm for 20 years
Warm up time:	30 min

AMPLITUDE

Max output power:		
Settable:	+20 dBm	
Calibrated:	+15 dBm ⁽¹)
Min output power:		
Settable:	-100 dBm	
Calibrated:	-80 dBm	
Resolution:	0.01 dB	
Power Mute:	-95 dBm	
Output Return Loss:	-10 dBm	
Accuracy (dB):	-50dBm to +15dBm	-90dBm to -50dBm
Up to 100MHz:	±0.3 (typ.)	±0.5 (typ.)
100MHz to 3GHz:	±0.4 (typ.)	±0.6 (typ.)
3GHz to 9GHz:	±0.7 (typ.)	±0.9 (typ.)
Above 9GHz:	±1 (typ.)	±1.5 (typ.)

PHASE NOISE (dBc/Hz)

Measured @ 10kHz offset	
1 GHz:	-138 (typ.)
2 GHz:	-133 (typ.)
3 GHz:	-130 (typ.)
6 GHz:	-124 (typ.)
12 GHz:	-118 (typ.)

HARMONICS (dBc)	
Up to 100 MHz:	-30 dBc
100 MHz to 12 GHz:	-50 dBc ⁽²⁾
SUB-HARMONICS (dBc)	
6 to 12 GHz:	-55 dBm

NON-HARMONICS (dBc)		
Up to 12 GHz:	-90dBc (typ.) ^{(3,} -60dBc max. ⁽⁵⁾	

MODULATION		
FREQUENCY MODUL	ATION	
Maximum Deviation:	10 MHz	
Resolution:	0.1% or 1 Hz (the greater)	
Modulation Rate:	1 MHz	
Resolution:	1 Hz	
AMPLITUDE MODULA	ATION (6)	
AM Depth:		
Туре:	Linear	
Maximum settable:	90%	
Resolution:	0.1% of depth	
Modulation rate:	DC to 100 kHz	
PHASE MODULATION		
Peak Deviation:	360 deg	
Modulation Rate:	DC to 100 kHz	
PULSE MODULATION	I (PLS OPTION)	
On/off ratio:	60 dB	
Rise/fall time (10%- 90%):	15ns (typ.)	
Resolution:	6.4ns	
Minimum Width:	32ns	
Repetition frequency:	DC to 10 MHz	
PATTERN MODULAT	ION (PAT OPTION)	
Number of steps:	1 to 2048	
Step Repetition:	1 to 65535	
On/off time:	32 ns to 20 days	
SWEEP		
Range:	Same as freq. range	
Modes:	Frequency step, Amplitude step, List	
Dwell time:	10 µs to 1000 s	

Resolution:	1 µs
Number of points:	
List:	2 to 4,096
Step:	2 to 65,535
Step change:	Linear
Trigger:	Free run, External, Bus, Timer

INPUTS		
MODULATION INPUT		
Connector Type:	BNC	
Input Impedance:	50Ω	
Max. input voltage:	±1V	
Input damage level:	±3.5V	
PULSE / TRIGGER INPUT		
Connector type:	BNC (per channel)	
Input Impedance:	50Ω	
Input voltage:	TTL, CMOS compatible	
Threshold:	1.5V	
Damage level:	-0.42V or 5.42V	
EXTERNAL REFERENCE INPUT		
Connector type:	BNC (per channel)	
Input Impedance:	50Ω	
Waveform:	Sine or Square	
Frequency:	10/100MHz	
Power:	-3 dBm to +10 dBm	
Absolute Max. Level:	+15 dBm	
Locking Range:	±2 ppm	

OUTPUTS	
RF OUT	
Impedance:	50Ω
Connector type:	SMA
Number of outputs:	
LS3081/6081/1291B:	1
LS3082/6082/1292B:	2
LS3084/6084/1294B:	4
REFERENCE OUT	
Impedance:	50Ω
Connectors type:	2 x BNC
Frequency:	10 MHz or 100 MHz
Shape:	Sine
Power:	3 to 7 dBm

(1) Above 25kHz; ⁽²⁾ 750MHz to 900MHz -35dBc (typ.); ⁽³⁾ -60dBm max. @ 1GHz, 1.5GHz, 2.5GHz and 3GHz; ⁽⁴⁾ -75dBm max. @ -15dBm to +15dBm and f>6GHz; ⁽⁵⁾ Boundary spurs which may apear @ -100MHz to +100MHz offset from CW. ⁽⁶⁾ Specified for >100MHz.



GENERAL	
Voltage Range:	90VAC to 264VAC
Frequency Range:	47Hz to 63Hz
Power Consumption:	100W
Display Type:	5", TFT capacitive touch screen
Interface:	
Host:	2 x front panel USB type A 1 x rear panel USB type A
Device: USB: LAN:	1 x rear panel USB type B 1 x rear panel 1000/100/10 BASE-T
Storage:	Removable SD card
Dimensions (W x H x D):	
Without feet	315 X 88 x 425 mm
With feet	315 X 102 x 425 mm
Weight:	
Without Package:	6 kg
Shipping Weight:	6.5 kg
Temperature:	
Operating:	0°C to +40°C
Storage:	-40°C to +70°C
Warm up time:	15 minutes
Humidity:	85% RH, non-condensing
Safety:	CE Marked, EC61010-1:2010
EMC:	IEC 61326-1:2013
Calibration:	2 years
Warranty:	1 / 3 year warranty plan

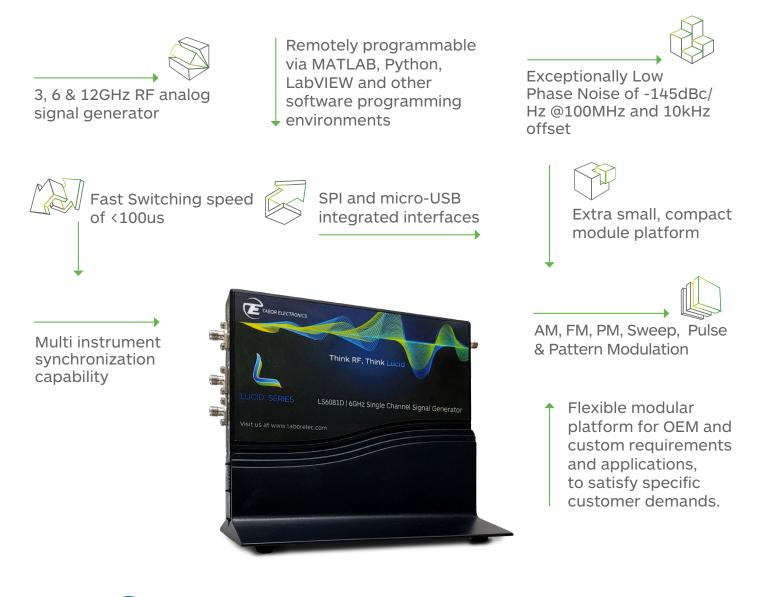
ORDERING INFORMATION	
MODEL	DESCRIPTION
LS3081B	3GHz Single Channel RF Analog Signal Generator
LS3082B	3GHz Dual Channel RF Analog Signal Generator
LS3084B	3GHz Four Channel RF Analog Signal Generator
LS6081B:	6GHz Single Channel RF Analog Signal Generator
LS6082B	6GHz Dual Channel RF Analog Signal Generator
LS6084B	6GHz Four Channel RF Analog Signal Generator
LS1291B	12GHz Single Channel RF Analog Signal Generator
LS1292B	12GHz Dual Channel RF Analog Signal Generator
LS1294B	12GHz Four Channel RF Analog Signal Generator
OPTIONS	
PLS	Pulse Modulation
PAT	Pattern Modulation
ELP	Extended Low Power (-150dBc)
EPR	Extended Power Range (-130dBc to +27dB)
FS	Fast Switching
EMU	Emulator pack for Keysight, R&S, Anapico & Holzworth
W-Rack	Rack mount kit



LUCID SERIES THINK RF THINK LUCID

DESKTOP MODELS

The all-new Lucid Series offers the most advanced features and industry leading performance in the most compact form factor. The series feature 3, 6 and 12 GHz single channel versions, all sharing the very same industry leading highlighted features, in a compact, small footprint module. Featuring extremely fast switching speed, superior signal integrity and purity, all the necessary modulated signals for analog communication systems, built in SPI and micro-USB interfaces, the Lucid Series is designed to meet today's most demanding specifications, needed from the R&D benches to the production lines.





FREQUENCY

Range:	
LS3081D:	9 kHz to 3GHz
LS6081D:	9 kHz to 6GHz
LS1291D:	9 kHz to 12GHz
Resolution:	0.001 Hz
Phase offset:	0.01 deg
Switching speed:	
Standard:	500 µs
FS Option:	100 µs

FREQUENCY REFERENCE

Temp. Stability:	±25 ppb max.
Aging:	\pm 3 ppm for 20 years
Warm up time:	30 min

AMPLITUDE

Max output power:		
Settable:	+20 dBm	
Calibrated:	+15 dBm ⁽¹⁾	
Min output power:	Base	LP Opt.
Settable:	-30 dBm	-100 dBm
Calibrated:	-20 dBm	-80 dBm
Resolution:	0.01 dB	
Power Mute:	-95 dBm	
Output Return Loss:	-10 dBm	
Accuracy (dB):	-50dBm to +15dBm	-90dBm to -50dBm
Up to 100MHz:	±0.3 (typ.)	±0.5 (typ.)
100MHz to 3GHz:	±0.4 (typ.)	±0.6 (typ.)
3GHz to 9GHz:	±0.7 (typ.)	±0.9 (typ.)
Above 9GHz:	±1 (typ.)	±1.5 (typ.)

PHASE NOISE (dBc/Hz)

Measured @ 10kHz offset	
1 GHz:	-138 (typ.)
2 GHz:	-133 (typ.)
3 GHz:	-130 (typ.)
6 GHz:	-124 (typ.)
12 GHz:	-118 (typ.)

HARMONICS (dBc)	
Up to 100 MHz:	-30 dBc
100 MHz to 12 GHz:	-50 dBc ⁽²⁾

SUB-HARMONICS (dBc)	
6 to 12 GHz: -55 dBm	
NON-HARMON	ICS (dBc)
	$OO = D = (t_1, t_2) ^{(4)}$

Up to 12 GHz:	-90dBc (typ.) (4,5) -60dBc max. ⁽⁶⁾

MODULATION

FREQUENCY MODULATION		
Maximum Deviation: 10 MHz		
Resolution:	0.1% or 1 Hz (the greater)	
Modulation Rate:	1 MHz	
Resolution:	1 Hz	
AMPLITUDE MODULA		
AMPEITODE MODOLA	TION	
	Linear	
Туре:		
Maximum settable:	90%	
Resolution:	0.1% of depth	
Modulation rate:	DC to 100 kHz	
PHASE MODULATION		
Peak Deviation:	360 deg	
Modulation Rate:	DC to 100 kHz	
PULSE MODULATION	(PLS OPTION)	
On/off ratio:	60 dB	
Rise/fall time (10%- 90%):	15ns (typ.)	
Resolution:	6.4ns	
Minimum Width:	32ns	
Repetition frequency:	DC to 10 MHz	
PATTERN MODULATI	ON (PAT OPTION)	
Number of steps:	1 to 2048	
Step Repetition:	1 to 65535	
On/off time:	32 ns to 20 days	
SWEEP		
Range:	Same as freq. range	
Modes:	Frequency step, Amplitude step, List	
Dwell time:	10 µs to 1000 s	

Resolution:	1 µs
Number of points:	
List:	2 to 4,096
Step:	2 to 65,535
Step change:	Linear
Trigger:	Free run, External, Bus, Timer

INPUTS		
MODULATION INPUT		
Connector Type:	MMCX	
Input Impedance:	50Ω	
Max. input voltage:	±1V	
Input damage level:	±3.5V	
PULSE / TRIGGER INPUT		
Connector type:	MMCX	
Input Impedance:	50Ω	
Input voltage:	TTL, CMOS compatible	
Threshold:	1.5V	
Damage level:	-0.42V or 5.42V	
EXTERNAL REFERENCE INPUT		
Connector type:	SMA	
Input Impedance:	50Ω	
Waveform:	Sine or Square	
Frequency:	10/100MHz	
Power:	-3 dBm to +10 dBm	
Absolute Max. Level:	+15 dBm	
Locking Range:	±2 ppm	

OUTPUTS		
RF OUT		
Impedance:	50Ω	
Connector type:	SMA	
Number of outputs:	1	
REFERENCE OUT		
Impedance:	50Ω	
Connectors type:	2 x SMA	
Frequency:	10 MHz or 100 MHz	
Shape:	Sine	
Power:	3 to 7 dBm	

(1) Above 25kHz; ⁽²⁾ With LP Option; ⁽³⁾ 750MHz to 900MHz -35dBc (typ.); ⁽⁴⁾ -60dBm max. @ 1GHz, 1.5GHz, 2.5GHz and 3GHz; ⁽⁶⁾ -75dBm max. @ -15dBm to +15dBm and f>6GHz; ⁽⁶⁾ Boundary spurs which may apear @ -100MHz to +100MHz offset from CW. ⁽⁶⁾ Specified for >100MHz.



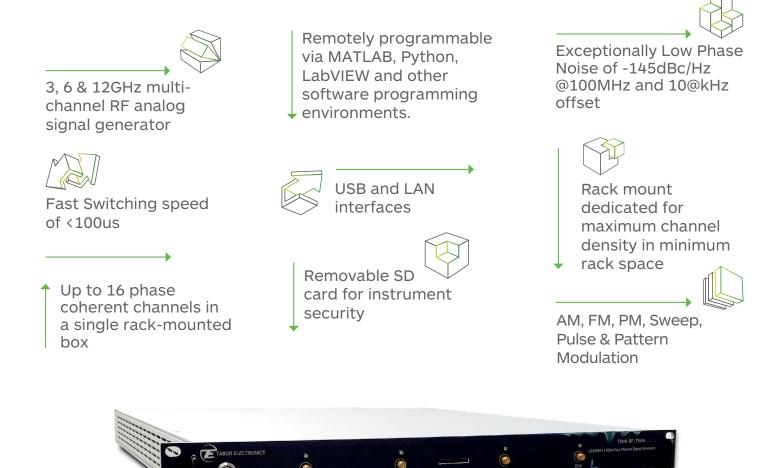
GENERAL	
Voltage:	+12.0 to +12.6 VDC
Power Consumption:	
Normal Operation:	18W nom.
Max:	24W max.
Interface:	MICRO-USB, SPI
Dimensions:	12 x 16 x 2.5 cm
Weight:	
Without Package:	1 kg
Shipping Weight:	1.5 kg
Temperature:	
Operating:	0°C to +40°C
Storage:	-40°C to +70°C
Warm up time:	15 minutes
Humidity:	85% RH, non-condensing
Safety:	CE Marked, IEC61010-1:2010
EMC:	IEC 61326-1:2013
Calibration:	2 years
Warranty:	1 / 3 year warranty plan

ORDERING INFORMATION	
MODEL	DESCRIPTION
LS3081D	3GHz RF Analog Signal Generator Desktop Module
LS6081D	6GHz RF Analog Signal Generator Desktop Module
LS1291D	12GHz RF Analog Signal Generator Desktop Module
OPTIONS	
LP	Low Power
PLS	Pulse Modulation
PAT	Pattern Modulation
FS	Fast Switching



RACK MOUNT MODELS

The all-new Lucid Series Rack mount platform is designed to offer maximum channel density at minimum cost of space. The rack mounted platform, offers up to 4 phase coherent channels in a 19" 1U box and up to 16 phase coherent channels in a 19" 3U box. Featuring extremely fast switching speed, superior signal integrity and purity, removable memory card for maximum security, all the necessary modulated signals for analog communication systems, built in LAN and USB interfaces, the Lucid Series is designed to meet today's most demanding specifications, needed for ATE and production lines.





LUCID SERIES

FREQUENCY

THEQUENCI	
Range:	
LS3081/2/4/16R:	9 kHz to 3GHz
LS6081/2/4/16R:	9 kHz to 6GHz
LS1291/2/4/16R:	9 kHz to 12GHz
Resolution:	0.001 Hz
Phase offset:	0.01 deg
Switching speed:	
Standard:	500 µs
FS Option:	100 µs

FREQUENCY REFERENCE

Temp. Stability:	±25 ppb max.	
Aging:	± 3 ppm for 20 years	
Warm up time:	30 min	

AMPLITUDE

Max output power:		
Settable:	+20 dBm	
Calibrated:	+15 dBm ⁽¹)
Min output power:		
Settable:	-100 dBm	
Calibrated:	-80 dBm	
Resolution:	0.01 dB	
Power Mute:	-95 dBm	
Output Return Loss:	-10 dBm	
Accuracy (dB):	-50dBm to +15dBm	-90dBm to -50dBm
Up to 100MHz:	±0.3 (typ.)	±0.5 (typ.)
100MHz to 3GHz:	±0.4 (typ.)	±0.6 (typ.)
3GHz to 9GHz:	±0.7 (typ.)	±0.9 (typ.)
Above 9GHz:	±1 (typ.)	±1.5 (typ.)

PHASE NOISE (dBc/Hz)

Measured @ 10kHz offset	
1 GHz: -	-138 (typ.)
2 GHz: -	-133 (typ.)
3 GHz: -	130 (typ.)
6 GHz: -	-124 (typ.)
12 GHz: -	-118 (typ.)

Up to 100 MHz:	-30 dBc
100 MHz to 12 GHz:	-50 dBc ⁽²⁾
SUB HARMONIC	CS (dBc)
6 to 12 GHz:	-55 dBm
NON HARMONI	
Up to 12 GHz:	-90dBc (typ.) ^(3,4) -60dBc max. ⁽⁵⁾
MODULATION	
FREQUENCY MODUL	ATION
Maximum Deviation:	10 MHz
Resolution:	0.1% or 1 Hz (the greater)
Modulation Rate:	1 MHz
Resolution:	1 Hz
AMPLITUDE MODULA	ATION (6)
AM Depth:	
Туре:	Linear
Maximum settable:	90%
Resolution:	0.1% of depth
Modulation rate:	DC to 100 kHz
PHASE MODULATION	J
Peak Deviation:	360 deg
Modulation Rate:	DC to 100 kHz
PULSE MODULATION	I (PLS OPTION)
On/off ratio:	60 dB
Rise/fall time (10%- 90%):	15ns (typ.)
Resolution:	6.4ns
Minimum Width:	32ns
Repetition frequency:	DC to 10 MHz
PATTERN MODULAT	ION (PAT OPTION)
Number of steps:	1 to 2048
Step Repetition:	1 to 65535
On/off time:	32 ns to 20 days
SWEEP	
Range:	Same as freq. range
Modes:	Frequency step, Amplitude step, List

HARMONICS (dBc)

Resolution:	1 µs
Number of points:	
List:	2 to 4,096
Step:	2 to 65,535
Step change:	Linear
Trigger:	Free run, External, Bus, Timer

INPUTS		
MODULATION INPUT		
Connector Type:	BNC	
Input Impedance:	50Ω	
Max. input voltage:	±1V	
Input damage level:	±3.5V	
PULSE / TRIGGER INPUT		
Connector type:	BNC (per channel)	
Input Impedance:	50Ω	
Input voltage:	TTL, CMOS compatible	
Threshold:	1.5V	
Damage level:	-0.42V or 5.42V	
EXTERNAL REFERENCE INPUT		
Connector type:	BNC (per channel)	
Input Impedance:	50Ω	
Waveform:	Sine or Square	
Frequency:	10/100MHz	
Power:	-3 dBm to +10 dBm	
Absolute Max. Level:	+15 dBm	
Locking Range:	±2 ppm	

OUTPUTS	
RF OUT	
Impedance:	50Ω
Connector type:	SMA
Number of outputs:	
LS3081/6081/1291R:	1
LS3082/6082/1292R:	2
LS3084/6084/1294R:	4
LS30816/60816/12916R:	16
REFERENCE OUT	
Impedance:	50Ω
Connectors type:	2 x BNC
Frequency:	10 MHz or 100 MHz
Shape:	Sine
Power:	3 to 7 dBm

⁽¹⁾ Above 25kHz; ⁽²⁾ 750MHz to 900MHz -35dBc (typ.); ⁽³⁾ -60dBm max. @ 1GHz, 1.5GHz, 2.5GHz and 3GHz; ⁽⁴⁾ -75dBm max. @ -15dBm to +15dBm and f>6GHz; ⁽⁵⁾ Boundary spurs which may apear @ -100MHz to +100MHz offset from CW. ⁽⁶⁾ Specified for >100MHz.

10 μs to 1000 s

Dwell time:



GENERAL

OENERAL	
Voltage Range:	90VAC to 264VAC
Frequency Range:	47Hz to 63Hz
Power Consumption:	
1U box:	100W
3U box:	400W
Interface:	
Host:	2 x front panel USB type A 1 x rear panel USB type A
Device: USB: LAN:	1 x rear panel USB type B 1 x rear panel 1000/100/10 BASE-T
Storage:	Removable SD card
Dimensions (W x H x D):	
1U box:	450 X 43 x 500 mm
3U box:	450 X 129 x 500 mm
Weight:	
Without Package:	
1U box:	6 kg
3U box:	12 kg
Shipping Weight:	
1U box:	7 kg
3U box:	13 kg
Temperature:	
Operating	0°C to +40°C
Storage	-40°C to +70°C
Warm up time:	15 minutes
Humidity:	85% RH, non-condensing
Safety:	CE Marked, EC61010-1:2010
EMC:	IEC 61326-1:2013
Calibration:	2 years
Warranty:	1 / 3 year warranty plan

MODEL	
	DESCRIPTION
LS3081R:	3GHz 1CH Rack-Mounted Analog Signal Generator
LS3082R:	3GHz 2CH Rack-Mounted Analog Signal Generator
LS3084R:	3GHz 4CH Rack-Mounted Analog Signal Generator
LS30816R:	3GHz 16CH Rack-Mounted Analog Signal Generator
LS6081R:	6GHz 1CH Rack-Mounted Analog Signal Generator
LS6082R:	6GHz 2CH Rack-Mounted Analog Signal Generator
LS6084R:	6GHz 4CH Rack-Mounted Analog Signal Generator
LS60816R:	6GHz 16CH Rack-Mounted Analog Signal Generator
LS1291R:	12GHz 1CH Rack-Mounted Analog Signal Generator
LS1292R:	12GHz 2CH Rack-Mounted Analog Signal Generator
LS1294R:	12GHz 4CH Rack-Mounted Analog Signal Generator
LS12916R:	12GHz 16CH Rack-Mounted Analog Signal Generator
OPTIONS	
PLS	Pulse Modulation
PAT	Pattern Modulation
ELP	Extended Low Power (-150dBc)
EPR	Extended Power Range (-130dBc to +27dB)
FS	Fast Switching
EMU	Emulator pack for Keysight, R&S, Anapico & Holzworth
W-Rack	Rack mount kit





Portable Platform Modular, Scalable and Compact

The Portable platform offers a modern design capable of operating either as a small footprint benchtop or a portable signal generator. Equipped with a field-ready 10" touch screen, it is suited for day and night use and more than 2-hour battery operation. This unique advanced handheld signal generator, is the best in its class on the market. The platform includes 3, 6 and 12 GHz single channel versions, all sharing the very same industry leading highlighted features, including superior signal integrity and purity, modulated signals, built in USB and optional LAN interfaces, and removable micro-SD card.

Desktop Platform Compact and Space Efficient

The Desktop platform offers all the functionality of a fully featured full-size RF analog signal generator in the smallest footprint module available on the market. Its small size enables using it as a desktop unit or to easily scaling up to hundreds of channels, while keeping the required space to a minimum, let it be 3, 6, and 12 GHz. With excellent signal quality and integrity as well as fast switching speeds the Desktop platform offers the most advanced functionality and highest performance in the most space efficient platform.

Benchtop Platform Standalone and Easy to Use

The Benchtop version of the Lucid series offers up to 4 phase coherent channels in a 2U 19" benchtop box. With a 5" touch display and front panel control buttons the Benchtop platform enables users to program the instrument without the need of an external PC. So for synchronized, phase coherent, multi-channel applications such as quantum physics and phased array antennas the Benchtop platform is an ideal, high performance and cost-effective solution.

Rack Mount Platform

The Rack Mount platform is designed to offer maximum channel density at minimum cost of space. Offering up to 4 phase coherent channels in a 19" 1U box and up to 16 phase coherent channels in a 19" 3U box, the rack mount platform is by far the best in its class for signal density. Featuring extremely fast switching speed, superior signal integrity and purity, removable memory card for maximum security, all the necessary modulated signals for analog communication systems, built in LAN and USB interfaces, this platform meets today's most demanding specifications, needed for ATE and production lines.

All rights reserved to Tabor Electronics ltd. Tabor makes norepresentations nor warranties with respect to the accuracy or completeness of the contents and reserves the right to makechanges at any time without notice. Ver3/21



Contact Us For Information: info@taborelec.com For Service & Support: support@taborelec.com Website: www.taborelec.com